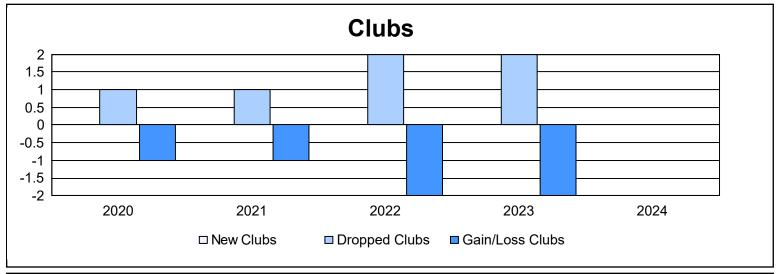
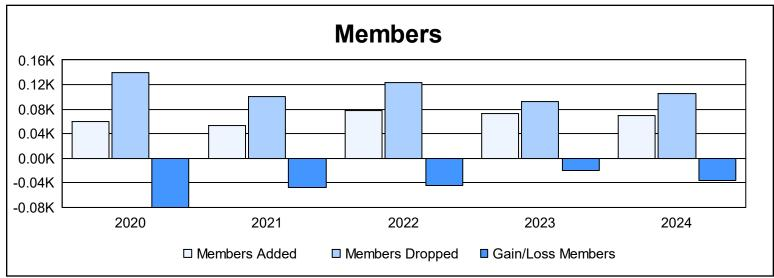
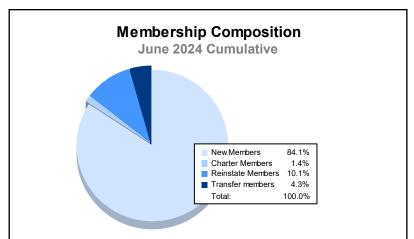
District 14 P

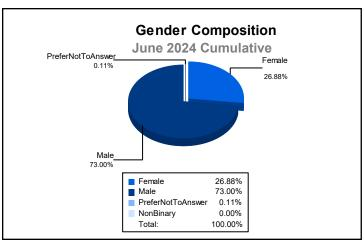
As of June 2024 Cumulative

Year	New Clubs	Dropped Clubs	Gain/ Loss Clubs	New Members	Charter Members	Reinstate Members	Transfer Members	Total Member Added	Total Members Dropped	Gain/ Loss Members
2019-2020	0	1	-1	50	0	4	6	60	140	-80
2020-2021	0	1	-1	51	0	1	2	54	101	-47
2021-2022	0	2	-2	74	0	3	1	78	123	-45
2022-2023	0	2	-2	63	0	3	6	72	92	-20
2023-2024	0	0	0	58	1	7	3	69	105	-36
Average	0	1	-1	59	0	4	4	67	112	-46









MBR0065 Page 2 of 2 9/11/2024 1:36:12PM